

HMIS Document

APR Performance Report Guide

Homeless Services Network of Central Florida

4065-D L.B. McLeod Road

Orlando, FL 32811

Phone: (407) 893-0133

Fax: (407) 893-5299

www.hsncfl.org



Table of Contents




HOW TO RUN THE APR PERFORMANCE REPORT?

Step 1: Start on our new website: HTTPS://HMISCFL.ORG

https://www.hmiscfl.org

Step 2: Then go to THE NUMBERS tab

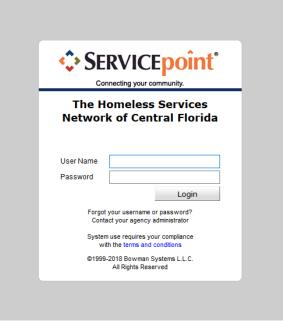


Step 3: Click APR PERFORMANCE REPORT to Navigate from HMISCFL.org

| HMIS CFL – Homeless Ser 🗙 | |
|--|--|
| - $ ightarrow$ C 🏠 🔒 Secure https://coccentralflorid. invapps.io/coccentralflo | orida/ |
| xplore your Annual Performance Report Summary Data On Sty Clien | ts Served Client Demographics Other Data Scorecard About |
| | |
| | Select an APR to Begin |
| HOMELESS | When you click the |
| NETWORK of Central Florida | link: |
| Upload Your APR to Analyze: Choose .zip file | |
| 1 | link: APR PERFORMANCE |



Step 4: Navigate to ServicePoint, Run & Download your CoC APR

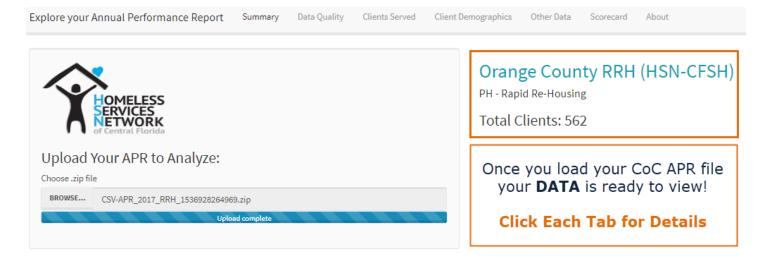


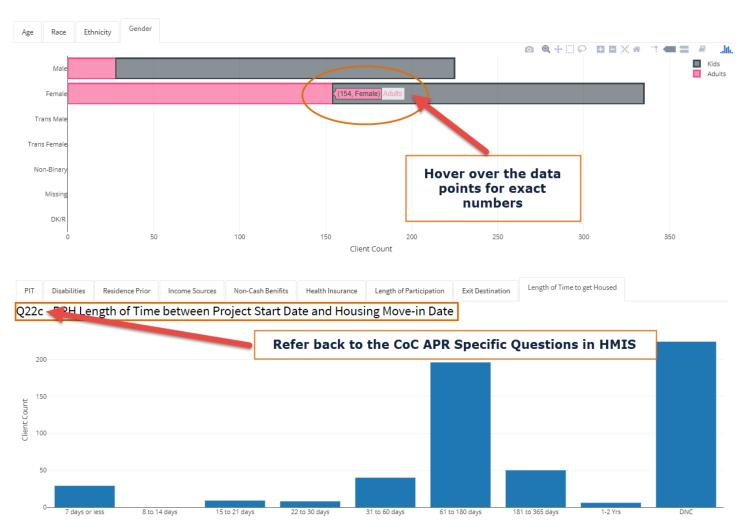
Step 5: Upload your CoC APR

| Image: HMIS CFL - Homeless Ser Image: Explore your Annual Performance Report Explore your Annual Performance Report Explore your Annual Performance Report Summary Data Quality Clients Served Client Demographics Other Data Scorecard About | | | | | | | | |
|---|---|---------------------------------|---|--|---|--|--|------------------------|
| | | | | | | | | Select an APR to Begin |
| | | | | | HOMELESS SERVICES NETWORK of Central Florida | | | Click Browse: |
| Upload Your APR to Analyze: Choose .zip file | | | Find your downloaded CoC APR File | | | | | |
| BROWSE No file selected | | v ði Starch Downloads | Tip: You can drag the file and drop it here. | | | | | |
| Name | Date modified Type | Size | | | | | | |
| | drivefilestream 9/17/2018 11:31 AM Appli | | | | | | | |
| E. math | TicketGuide 9/17/2018 11-21 AM JPG F sckupandsync 9/17/2018 9-22 AM Appli | ile 1,744 KB cation 1,105 KB | | | | | | |
| Salesfor | ceOptimizerReport_V2.6_09-14-2 9/14/2018 12:15 PM Adob | e Acrobat D 1,711 KB | | | | | | |
| This PC | R_2017_RRH_1536928264969 9/14/2018 8:31 AM Com | pressed (zipp 25 KB | | | | | | |



Step 6: View your APR Results

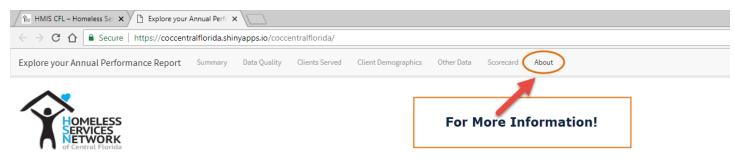






Homeless

Step 7: Navigate to the About Page for More Information



About the Annual Performance Report

HUD requires CoC-funded projects to complete an Annual Performance Report (APR). HUD uses the APR to track performance of CoC-funded projects. We encourage you to use it to track your own performance as well! Projects must upload a .zip file that contains 66 .csv files to Sage for APR submission.

Learn more

About this Tool

This tool allows you to see the data that you'll be submitting to HUD in your APR upload to Sage. Simply upload the .zip file and explore! Created by Homeless Service Network of Central Florida

APR Version

Consistent with Version 1.2 of HUD APR specifications. Updated 11/6/2017.

Provide Feedback

This automated tool is to help the CoC better understand their data. Please provied us with your valuable feedback in regards to the tool on how we could better improve it to serve the CoC Feedback Form